PATABLE Access

By Siri Namtvedt

Keywords

- CC1100
- CC1100E
- CC1101
- CC1150

- CC2500
- CC2550
- PATABLE

1 Introduction

The CC1100/CC1100E/CC1101/CC1150/ CC2500/CC2500 all have an eight bytes long PATABLE used for selecting PA power control settings. This design note describes the different ways the PATABLE can be accessed and how the PATABLE for CC1150 and CC2550 is slightly different than it is for the CC1100, CC1100E, CC1101, and CC2500.

Table of Contents

KEYWORDS1				
	PATABLE ACCESS	3		
	GENERAL INFORMATION	6		
4.1	DOCUMENT HISTORY	6		
	2.1 2.2	EYWORDS		

2 PATABLE Access

The access to the PATABLE is either single byte or burst access, depending on the burst bit. The table is written and read from the lowest setting (0) to the highest (7), one byte at a time. An index counter is used to control the access to the table. This counter is incremented each time a byte is read or written to the table, and set to the lowest index when CSn is high.

2.1 Burst Access

Controlled PA power ramp-up and ramp-down can be achieved if more than one entry of the PATABLE is used. Burst access should be used when more than one entry in the PATABLE is to be initialized. The plot below shows how the numbers 1, 2,, 8 are written to the PATABLE using burst access.

```
BYTE code paTable[] = {1, 2, 3, 4, 5, 6, 7, 8};.
.
.
halSpiWriteBurstReg(CCxxx0_PATABLE, paTable, sizeof(paTable));
```

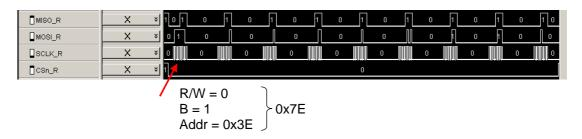


Figure 1. Burst Access

The register field PA_POWER[2:0] in the FRENDO register sets the index to the PATABLE entry that should be used. All PA powers settings, from index 0 and up to index FREND0.PA_POWER are used during ramp-up and ramp-down.

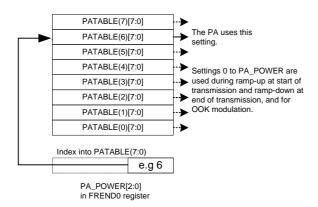


Figure 2. PA_POWER and PATABLE

Since FREND0.PA_POWER = 6 in Figure 2, the last entry in the PATABLE (index 7) is not used even if it has been initialized.



2.2 Single Byte Access

By setting FRENDO.PA_POWER to 0, power ramping at the start and at the end of a packet is disabled even if the whole PATABLE has been configured. The PA will utilize only the first entry (index 0) in the PATABLE. Writing to only one entry in the PATABLE should be done using single byte access.

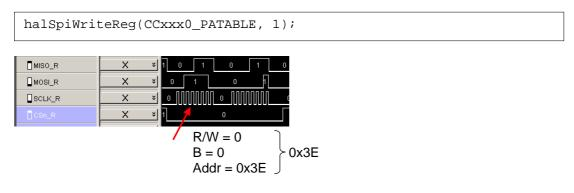
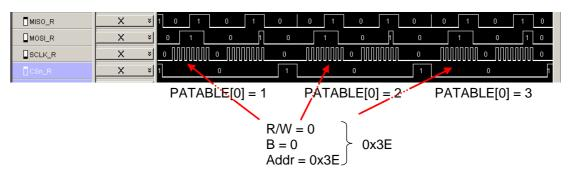


Figure 3. Single Byte Access

Be aware than when CSn is set high, the index counter will be set back to zero.

```
halSpiWriteReg(CCxxx0_PATABLE, 1);
halSpiWriteReg(CCxxx0_PATABLE, 2);
halSpiWriteReg(CCxxx0_PATABLE, 3);
```





If CSn is set high in between accesses, like in Figure 4, PATABLE[0] will end up with the value 3, since the index counter is set to zero every time CSn is set high (only the first entry in PATABLE will be updated. It is possible to use single byte access to write to more than one entry in the PATABLE, but then CSn must be kept low until the last byte has been written.

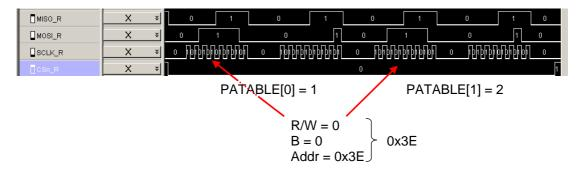


Figure 5. Single Byte Access with CSn Kept Low

After 2 consecutive single byte accesses to the PATABLE with CSn kept low, PATABLE[0] is 1 and PATABLE[1] is 2. There is no support in the software libraries for single byte access with CSn kept low.

3 PATABLE in SLEEP State

On the CC1100, CC1100E, CC1101, and the CC2500, all content of the PATABLE, except for the first byte (index 0) is lost when entering SLEEP state. On the CC1150 and the CC2550, all content, including the first byte, is lost when entering SLEEP state.

4 General Information

4.1 Document History

Revision	Date	Description/Changes
SWRA110B	2009.03.12	Added CC1100E.
SWRA110A	2007.10.22	Added CC1101. Removed logo in header
SWRA110	2006.07.06	Initial release.

IMPORTANT NOTICE

Texas Instruments Incorporated and its subsidiaries (TI) reserve the right to make corrections, modifications, enhancements, improvements, and other changes to its products and services at any time and to discontinue any product or service without notice. Customers should obtain the latest relevant information before placing orders and should verify that such information is current and complete. All products are sold subject to TI's terms and conditions of sale supplied at the time of order acknowledgment.

TI warrants performance of its hardware products to the specifications applicable at the time of sale in accordance with TI's standard warranty. Testing and other quality control techniques are used to the extent TI deems necessary to support this warranty. Except where mandated by government requirements, testing of all parameters of each product is not necessarily performed.

TI assumes no liability for applications assistance or customer product design. Customers are responsible for their products and applications using TI components. To minimize the risks associated with customer products and applications, customers should provide adequate design and operating safeguards.

TI does not warrant or represent that any license, either express or implied, is granted under any TI patent right, copyright, mask work right, or other TI intellectual property right relating to any combination, machine, or process in which TI products or services are used. Information published by TI regarding third-party products or services does not constitute a license from TI to use such products or services or a warranty or endorsement thereof. Use of such information may require a license from a third party under the patents or other intellectual property of the third party, or a license from TI under the patents or other intellectual property of TI.

Reproduction of TI information in TI data books or data sheets is permissible only if reproduction is without alteration and is accompanied by all associated warranties, conditions, limitations, and notices. Reproduction of this information with alteration is an unfair and deceptive business practice. TI is not responsible or liable for such altered documentation. Information of third parties may be subject to additional restrictions.

Resale of TI products or services with statements different from or beyond the parameters stated by TI for that product or service voids all express and any implied warranties for the associated TI product or service and is an unfair and deceptive business practice. TI is not responsible or liable for any such statements.

TI products are not authorized for use in safety-critical applications (such as life support) where a failure of the TI product would reasonably be expected to cause severe personal injury or death, unless officers of the parties have executed an agreement specifically governing such use. Buyers represent that they have all necessary expertise in the safety and regulatory ramifications of their applications, and acknowledge and agree that they are solely responsible for all legal, regulatory and safety-related requirements concerning their products and any use of TI products in such safety-critical applications, notwithstanding any applications-related information or support that may be provided by TI. Further, Buyers must fully indemnify TI and its representatives against any damages arising out of the use of TI products in such safety-critical applications.

TI products are neither designed nor intended for use in military/aerospace applications or environments unless the TI products are specifically designated by TI as military-grade or "enhanced plastic." Only products designated by TI as military-grade meet military specifications. Buyers acknowledge and agree that any such use of TI products which TI has not designated as military-grade is solely at the Buyer's risk, and that they are solely responsible for compliance with all legal and regulatory requirements in connection with such use.

TI products are neither designed nor intended for use in automotive applications or environments unless the specific TI products are designated by TI as compliant with ISO/TS 16949 requirements. Buyers acknowledge and agree that, if they use any non-designated products in automotive applications, TI will not be responsible for any failure to meet such requirements.

Following are URLs where you can obtain information on other Texas Instruments products and application solutions:

Products		Applications	
Amplifiers	amplifier.ti.com	Audio	www.ti.com/audio
Data Converters	dataconverter.ti.com	Automotive	www.ti.com/automotive
DLP® Products	www.dlp.com	Broadband	www.ti.com/broadband
DSP	dsp.ti.com	Digital Control	www.ti.com/digitalcontrol
Clocks and Timers	www.ti.com/clocks	Medical	www.ti.com/medical
Interface	interface.ti.com	Military	www.ti.com/military
Logic	logic.ti.com	Optical Networking	www.ti.com/opticalnetwork
Power Mgmt	power.ti.com	Security	www.ti.com/security
Microcontrollers	microcontroller.ti.com	Telephony	www.ti.com/telephony
RFID	www.ti-rfid.com	Video & Imaging	www.ti.com/video
RF/IF and ZigBee® Solutions	www.ti.com/lprf	Wireless	www.ti.com/wireless

Mailing Address: Texas Instruments, Post Office Box 655303, Dallas, Texas 75265 Copyright © 2009, Texas Instruments Incorporated